

SUBMITTAL DATA - INDOOR UNIT VELD007N4U VRF LOW STATIC FAN COIL EVAPORATOR

• Washable Filter

Water Overflow Protection

Anti-Freezing Protection

Job Name:	Engineer:	
Location:	Architect:	
Schedule No.:	Date:	
System Designation:	For: Reference Approval Review Construction	

FEATURES

Auto Restart

- Auto Addressing installation
- Integrated Condensate Pump

· LED Display

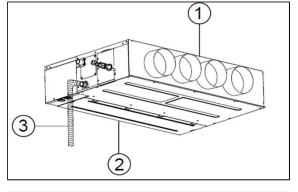
- Built-in Electronic Expansion Valve
- Detachable Blower Motor

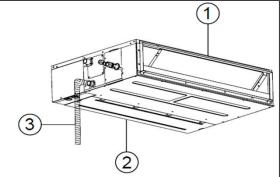
PRODUCT WARRANTY

All covered components - one year limited warranty

SPECIFICATIONS

PERFORMANCE 7.506 Cooling Capacity* (Btu/h) Heating Capacity* (Btu/h) 8,530 Airflow (CFM) High 265 Medium 206 147 Low **External Static Pressure** Ра 0 - 30 in. WC 0 - 0.12 Sound Pressure Level (dBA) H/M/L 31/28/25 **ELECTRICAL DATA** Power Supply (V / Hz / Ph) 220-240/50/1 - 208-230/60/1 MOP (A) 6 0.2 Rated Current (A) Cooling Heating 0.2 DIMENSIONS 7 3/4 Unit Dimensions (in) Height Width 27 1/2 Depth 24 1/4 Liquid Pipe Connection (in) 1/4 Gas Pipe Connection (in) 3/8 Shipping Weight (lb) 59.5 Net Weight (lb) 48.5





Air Outlet
Air-Return Opening
Drain Pipe

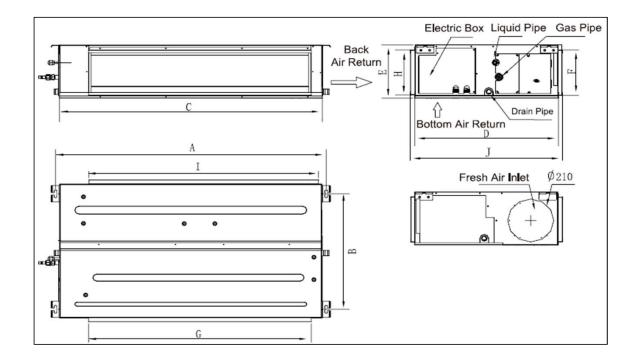
NOTES:

*Cooling and Heating Capacity data is rated at the following conditions: Cooling: 80 °F DB / 67 °F WB Indoor, 95 °F DB Outdoor Heating: 70 °F DB Indoor, 47 °F DB



SUBMITTAL DATA - INDOOR UNIT VELD007N4U VRF LOW STATIC FAN COIL EVAPORATOR

DIMENSIONAL DRAWINGS



	mm	in
Α	742	29.21
В	491	19.33
С	700	27.56
D	615	24.21
E	200	7.87
F	121	4.76
G	528	20.79
Н	161	6.34
	580	22.83



SUBMITTAL DATA - INDOOR UNIT VELD008N4U VRF LOW STATIC FAN COIL EVAPORATOR

• Washable Filter

Water Overflow Protection

Anti-Freezing Protection

Job Name:	Engineer:	
Location:	Architect:	
Schedule No.:	Date:	
System Designation:	For: Reference Approval Review Construction	

FEATURES

Auto Restart

- Auto Addressing installation
- Integrated Condensate Pump

· LED Display

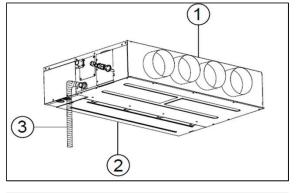
- Built-in Electronic Expansion Valve
- Detachable Blower Motor

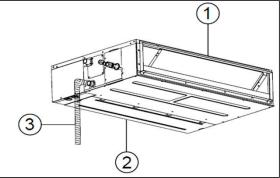
PRODUCT WARRANTY

All covered components - one year limited warranty

SPECIFICATIONS

PERFORMANCE 8.530 Cooling Capacity* (Btu/h) Heating Capacity* (Btu/h) 9,554 Airflow (CFM) High 265 Medium 206 147 Low **External Static Pressure** Ра 0 - 30 in. WC 0 - 0.12 Sound Pressure Level (dBA) H/M/L 31/28/25 **ELECTRICAL DATA** Power Supply (V / Hz / Ph) 220-240/50/1 - 208-230/60/1 MOP (A) 6 0.2 Rated Current (A) Cooling Heating 0.2 DIMENSIONS 7 3/4 Unit Dimensions (in) Height Width 27 1/2 Depth 24 1/4 Liquid Pipe Connection (in) 1/4 Gas Pipe Connection (in) 3/8 Shipping Weight (lb) 59.5 Net Weight (lb) 48.5





Air Outlet
Air-Return Opening
Drain Pipe

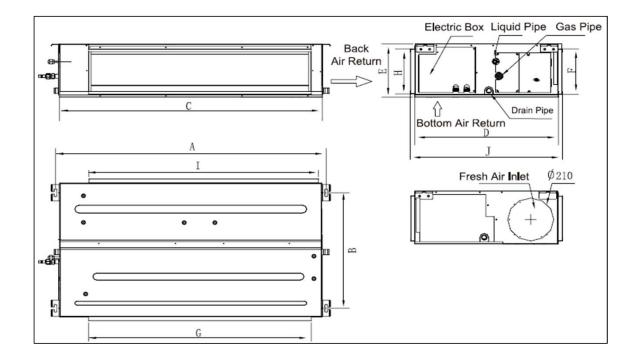
NOTES:

*Cooling and Heating Capacity data is rated at the following conditions: Cooling: 80 °F DB / 67 °F WB Indoor, 95 °F DB Outdoor Heating: 70 °F DB Indoor, 47 °F DB



SUBMITTAL DATA - INDOOR UNIT VELD008N4U VRF LOW STATIC FAN COIL EVAPORATOR

DIMENSIONAL DRAWINGS



	mm	in
Α	742	29.21
В	491	19.33
С	700	27.56
D	615	24.21
E	200	7.87
F	121	4.76
G	528	20.79
Н	161	6.34
	580	22.83



SUBMITTAL DATA - INDOOR UNIT VELD009N4U VRF LOW STATIC FAN COIL EVAPORATOR

• Washable Filter

Water Overflow Protection

Anti-Freezing Protection

Job Name:	Engineer:	
Location:	Architect:	
Schedule No.:	Date:	
System Designation:	For: Reference Approval Review Construction	

FEATURES

Auto Restart

- Auto Addressing installation
- Integrated Condensate Pump

· LED Display


- Built-in Electronic Expansion Valve
- Detachable Blower Motor

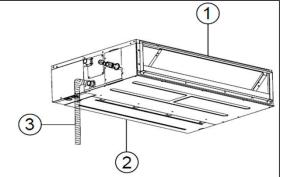
PRODUCT WARRANTY

All covered components - one year limited warranty

SPECIFICATIONS

PERFORMANCE 9.554 Cooling Capacity* (Btu/h) Heating Capacity* (Btu/h) 10,918 Airflow (CFM) High 265 Medium 206 147 Low **External Static Pressure** Ра 0 - 30 in. WC 0 - 0.12 Sound Pressure Level (dBA) H/M/L 31/28/25 **ELECTRICAL DATA** Power Supply (V / Hz / Ph) 220-240/50/1 - 208-230/60/1 MOP (A) 6 0.2 Rated Current (A) Cooling Heating 0.2 DIMENSIONS 7 3/4 Unit Dimensions (in) Height Width 27 1/2 Depth 24 1/4 Liquid Pipe Connection (in) 1/4 Gas Pipe Connection (in) 3/8 Shipping Weight (lb) 59.5 Net Weight (lb) 48.5





Air Outlet
Air-Return Opening
Drain Pipe


NOTES:

*Cooling and Heating Capacity data is rated at the following conditions: Cooling: 80 °F DB / 67 °F WB Indoor, 95 °F DB Outdoor Heating: 70 °F DB Indoor, 47 °F DB



SUBMITTAL DATA - INDOOR UNIT VELD009N4U VRF LOW STATIC FAN COIL EVAPORATOR

DIMENSIONAL DRAWINGS



	mm	in
Α	742	29.21
В	491	19.33
С	700	27.56
D	615	24.21
E	200	7.87
F	121	4.76
G	528	20.79
Н	161	6.34
	580	22.83



SUBMITTAL DATA - INDOOR UNIT VELD011N4U VRF LOW STATIC FAN COIL EVAPORATOR

• Washable Filter

Water Overflow Protection

Anti-Freezing Protection

Job Name:	Engineer:	
Location:	Architect:	
Schedule No.:	Date:	
System Designation:	For: Reference Approval Review Construction	

FEATURES

Auto Restart

- Auto Addressing installation
- Integrated Condensate Pump

· LED Display

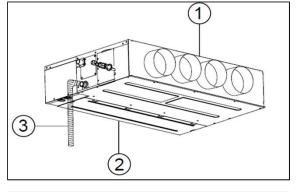
- Built-in Electronic Expansion Valve
- Detachable Blower Motor


PRODUCT WARRANTY

All covered components - one year limited warranty

SPECIFICATIONS

PERFORMANCE 10.918 Cooling Capacity* (Btu/h) Heating Capacity* (Btu/h) 12,283 Airflow (CFM) High 325 Medium 265 206 Low **External Static Pressure** Ра 0 - 30 in. WC 0 - 0.12 Sound Pressure Level (dBA) H/M/L 32/30/27 **ELECTRICAL DATA** Power Supply (V / Hz / Ph) 220-240/50/1 - 208-230/60/1 MOP (A) 6 0.2 Rated Current (A) Cooling Heating 0.2 DIMENSIONS 7 3/4 Unit Dimensions (in) Height Width 27 1/2 Depth 24 1/4 Liquid Pipe Connection (in) 1/4 Gas Pipe Connection (in) 1/2Shipping Weight (lb) 61.75 Net Weight (lb) 48.5





Air Outlet
Air-Return Opening
Drain Pipe

NOTES:


*Cooling and Heating Capacity data is rated at the following conditions: Cooling: 80 °F DB / 67 °F WB Indoor, 95 °F DB Outdoor

Heating: 70 °F DB Indoor, 47 °F DB



SUBMITTAL DATA - INDOOR UNIT VELD011N4U VRF LOW STATIC FAN COIL EVAPORATOR

DIMENSIONAL DRAWINGS



	mm	in
Α	742	29.21
В	491	19.33
С	700	27.56
D	615	24.21
E	200	7.87
F	121	4.76
G	528	20.79
н	161	6.34
I	580	22.83



SUBMITTAL DATA - INDOOR UNIT VELD012N4U VRF LOW STATIC FAN COIL EVAPORATOR

• Washable Filter

Water Overflow Protection

Anti-Freezing Protection

Job Name:	Engineer:	
Location:	Architect:	
Schedule No.:	Date:	
System Designation:	For: Reference Approval Review Construction	

FEATURES

Auto Restart

- Auto Addressing installation
- Integrated Condensate Pump

· LED Display

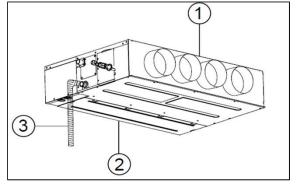
- Built-in Electronic Expansion Valve
- Detachable Blower Motor

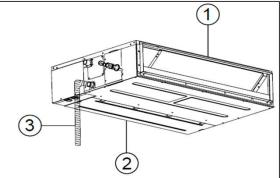
PRODUCT WARRANTY

All covered components - one year limited warranty

SPECIFICATIONS

PERFORMANCE 12.283 Cooling Capacity* (Btu/h) Heating Capacity* (Btu/h) 13.648 Airflow (CFM) High 325 Medium 265 206 Low **External Static Pressure** Ра 0 - 30 in. WC 0 - 0.12 Sound Pressure Level (dBA) H/M/L 32/30/27 **ELECTRICAL DATA** Power Supply (V / Hz / Ph) 220-240/50/1 - 208-230/60/1 MOP (A) 6 0.2 Rated Current (A) Cooling Heating 0.2 DIMENSIONS 7 3/4 Unit Dimensions (in) Height Width 27 1/2 Depth 24 1/4 Liquid Pipe Connection (in) 1/4 Gas Pipe Connection (in) 1/2Shipping Weight (lb) 61.75 Net Weight (lb) 48.5





Air Outlet
Air-Return Opening
Drain Pipe

NOTES:

*Cooling and Heating Capacity data is rated at the following conditions: Cooling: 80 °F DB / 67 °F WB Indoor, 95 °F DB Outdoor Heating: 70 °F DB Indoor, 47 °F DB


NOTE – Due to Lennox' ongoing commitment to quality, Specifications, Ratings and Dimensions subject to change without notice and without incurring liability. Improper installation, adjustment, alteration, service or maintenance can cause property damage or personal injury. Installation and service must be performed by a qualified installer and servicing agency. ©2014 Lennox Industries Inc.

Submittal Rev-A 032715



SUBMITTAL DATA - INDOOR UNIT VELD012N4U VRF LOW STATIC FAN COIL EVAPORATOR

DIMENSIONAL DRAWINGS



	mm	in
Α	742	29.21
В	491	19.33
С	700	27.56
D	615	24.21
E	200	7.87
F	121	4.76
G	528	20.79
н	161	6.34
I	580	22.83



SUBMITTAL DATA - INDOOR UNIT VELD013N4U VRF LOW STATIC FAN COIL EVAPORATOR

• Washable Filter

Water Overflow Protection

Anti-Freezing Protection

Job Name:	Engineer:	
Location:	Architect:	
Schedule No.:	Date:	
System Designation:	For: Reference Approval Review Construction	

FEATURES

Auto Restart

- Auto Addressing installation
- Integrated Condensate Pump

· LED Display

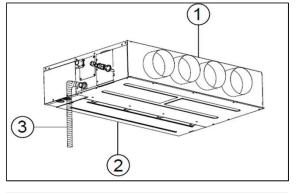
- Built-in Electronic Expansion Valve
- Detachable Blower Motor

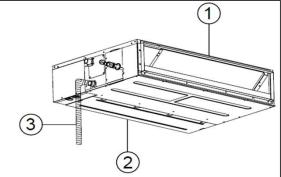
PRODUCT WARRANTY

All covered components - one year limited warranty

SPECIFICATIONS

PERFORMANCE 13.648 Cooling Capacity* (Btu/h) Heating Capacity* (Btu/h) 15,354 Airflow (CFM) High 410 Medium 355 265 Low **External Static Pressure** Ра 0 - 30 in. WC 0 - 0.12 Sound Pressure Level (dBA) H/M/L 33/31/28 **ELECTRICAL DATA** Power Supply (V / Hz / Ph) 220-240/50/1 - 208-230/60/1 MOP (A) 6 Rated Current (A) Cooling 0.3 Heating 0.3 DIMENSIONS 7 3/4 Unit Dimensions (in) Height Width 35 1/2 Depth 24 1/4 Liquid Pipe Connection (in) 1/4 Gas Pipe Connection (in) 1/2 Shipping Weight (lb) 72.75 Net Weight (lb) 59.53





Air Outlet
Air-Return Opening
Drain Pipe


NOTES:

*Cooling and Heating Capacity data is rated at the following conditions: Cooling: 80 °F DB / 67 °F WB Indoor, 95 °F DB Outdoor Heating: 70 °F DB Indoor, 47 °F DB



SUBMITTAL DATA - INDOOR UNIT VELD013N4U VRF LOW STATIC FAN COIL EVAPORATOR

DIMENSIONAL DRAWINGS



	mm	in
Α	942	37.09
В	491	19.33
С	900	35.43
D	615	24.21
E	200	7.87
F	121	4.76
G	728	28.66
н	161	6.34
I	780	30.71



SUBMITTAL DATA - INDOOR UNIT VELD015N4U VRF LOW STATIC FAN COIL EVAPORATOR

• Washable Filter

Water Overflow Protection

Anti-Freezing Protection

Job Name:	Engineer:	
Location:	Architect:	
Schedule No.:	Date:	
System Designation:	For: Reference Approval Review Construction	

FEATURES

Auto Restart

- Auto Addressing installation
- Integrated Condensate Pump

· LED Display


- Built-in Electronic Expansion Valve
- Detachable Blower Motor

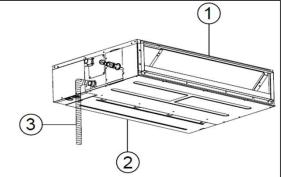
PRODUCT WARRANTY

All covered components - one year limited warranty

SPECIFICATIONS

PERFORMANCE 15.354 Cooling Capacity* (Btu/h) Heating Capacity* (Btu/h) 17,060 Airflow (CFM) High 410 Medium 355 265 Low **External Static Pressure** Ра 0 - 30 in. WC 0 - 0.12 Sound Pressure Level (dBA) H/M/L 33/31/28 **ELECTRICAL DATA** Power Supply (V / Hz / Ph) 220-240/50/1 - 208-230/60/1 MOP (A) 6 Rated Current (A) Cooling 0.3 Heating 0.3 DIMENSIONS 7 3/4 Unit Dimensions (in) Height Width 35 1/2 Depth 24 1/4 Liquid Pipe Connection (in) 1/4 Gas Pipe Connection (in) 1/2 Shipping Weight (lb) 72.75 Net Weight (lb) 59.53





Air Outlet
Air-Return Opening
Drain Pipe


NOTES:

*Cooling and Heating Capacity data is rated at the following conditions: Cooling: 80 °F DB / 67 °F WB Indoor, 95 °F DB Outdoor Heating: 70 °F DB Indoor, 47 °F DB



SUBMITTAL DATA - INDOOR UNIT VELD015N4U VRF LOW STATIC FAN COIL EVAPORATOR

DIMENSIONAL DRAWINGS



	mm	in
Α	942	37.09
В	491	19.33
С	900	35.43
D	615	24.21
E	200	7.87
F	121	4.76
G	728	28.66
н	161	6.34
I	780	30.71



SUBMITTAL DATA - INDOOR UNIT VELD017N4U VRF LOW STATIC FAN COIL EVAPORATOR

• Washable Filter

Water Overflow Protection

Anti-Freezing Protection

Job Name:	Engineer:	
Location:	Architect:	
Schedule No.:	Date:	
System Designation:	For: Reference Approval Review Construction	

FEATURES

Auto Restart

- Auto Addressing installation
- Integrated Condensate Pump

· LED Display

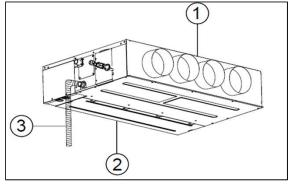
- Built-in Electronic Expansion Valve
- Detachable Blower Motor


PRODUCT WARRANTY

All covered components - one year limited warranty

SPECIFICATIONS

PERFORMANCE 17.060 Cooling Capacity* (Btu/h) Heating Capacity* (Btu/h) 19,107 Airflow (CFM) High 410 Medium 355 265 Low **External Static Pressure** Ра 0 - 30 in. WC 0 - 0.12 Sound Pressure Level (dBA) H/M/L 33/31/28 **ELECTRICAL DATA** Power Supply (V / Hz / Ph) 220-240/50/1 - 208-230/60/1 MOP (A) 6 Rated Current (A) Cooling 0.3 Heating 0.3 DIMENSIONS 7 3/4 Unit Dimensions (in) Height Width 35 1/2 Depth 24 1/4 Liquid Pipe Connection (in) 1/4 Gas Pipe Connection (in) 1/2 Shipping Weight (lb) 72.75 Net Weight (lb) 59.53





Air Outlet
Air-Return Opening
Drain Pipe


NOTES:

*Cooling and Heating Capacity data is rated at the following conditions: Cooling: 80 °F DB / 67 °F WB Indoor, 95 °F DB Outdoor Heating: 70 °F DB Indoor, 47 °F DB



SUBMITTAL DATA - INDOOR UNIT VELD017N4U VRF LOW STATIC FAN COIL EVAPORATOR

DIMENSIONAL DRAWINGS



	mm	in
Α	942	37.09
В	491	19.33
С	900	35.43
D	615	24.21
E	200	7.87
F	121	4.76
G	728	28.66
н	161	6.34
I	780	30.71



SUBMITTAL DATA - INDOOR UNIT VELD019N4U VRF LOW STATIC FAN COIL EVAPORATOR

• Washable Filter

Water Overflow Protection

Anti-Freezing Protection

Job Name:	Engineer:	
Location:	Architect:	
Schedule No.:	Date:	
System Designation:	For: Reference Approval Review Construction	

FEATURES

Auto Restart

- Auto Addressing installation
- Integrated Condensate Pump

· LED Display

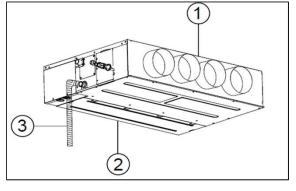
- Built-in Electronic Expansion Valve
- Detachable Blower Motor

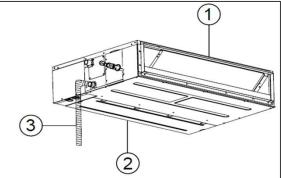
PRODUCT WARRANTY

All covered components - one year limited warranty

SPECIFICATIONS

PERFORMANCE 19.107 Cooling Capacity* (Btu/h) Heating Capacity* (Btu/h) 21,496 Airflow (CFM) High 590 Medium 471 353 Low **External Static Pressure** Ра 0 - 30 in. WC 0 - 0.12 Sound Pressure Level (dBA) H/M/L 35/33/30 **ELECTRICAL DATA** Power Supply (V / Hz / Ph) 220-240/50/1 - 208-230/60/1 MOP (A) 6 Rated Current (A) Cooling 0.5 Heating 0.5 DIMENSIONS 7 3/4 Unit Dimensions (in) Height Width 43 1/4 Depth 24 1/4 Liquid Pipe Connection (in) 3/8 Gas Pipe Connection (in) 5/8 Shipping Weight (lb) 83.8 Net Weight (lb) 68.35





Air Outlet
Air-Return Opening
Drain Pipe

NOTES:

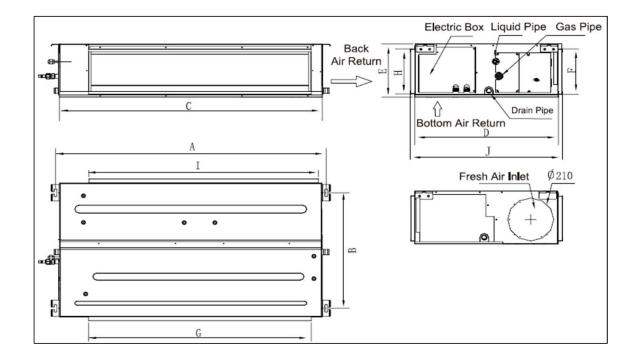
*Cooling and Heating Capacity data is rated at the following conditions: Cooling: 80 °F DB / 67 °F WB Indoor, 95 °F DB Outdoor

Heating: 70 °F DB Indoor, 47 °F DB



SUBMITTAL DATA - INDOOR UNIT VELD019N4U VRF LOW STATIC FAN COIL EVAPORATOR

DIMENSIONAL DRAWINGS



	mm	in
Α	1142	44.96
В	491	19.33
С	1100	43.31
D	615	24.21
E	200	7.87
F	121	4.76
G	928	36.54
Н	161	6.34
I	980	38.58



SUBMITTAL DATA - INDOOR UNIT VELD021N4U VRF LOW STATIC FAN COIL EVAPORATOR

• Washable Filter

Water Overflow Protection

Anti-Freezing Protection

Job Name:	Engineer:	
Location:	Architect:	
Schedule No.:	Date:	
System Designation:	For: Reference Approval Review Construction	

FEATURES

Auto Restart

- Auto Addressing installation
- Integrated Condensate Pump

· LED Display

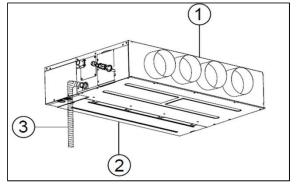
- Built-in Electronic Expansion Valve
- Detachable Blower Motor


PRODUCT WARRANTY

All covered components - one year limited warranty

SPECIFICATIONS

PERFORMANCE 21.496 Cooling Capacity* (Btu/h) Heating Capacity* (Btu/h) 24,225 Airflow (CFM) High 590 Medium 471 353 Low **External Static Pressure** Ра 0 - 30 in. WC 0 - 0.12 Sound Pressure Level (dBA) H/M/L 35/33/30 **ELECTRICAL DATA** Power Supply (V / Hz / Ph) 220-240/50/1 - 208-230/60/1 MOP (A) 6 Rated Current (A) Cooling 0.5 Heating 0.5 DIMENSIONS 7 3/4 Unit Dimensions (in) Height Width 43 1/4 Depth 24 1/4 Liquid Pipe Connection (in) 3/8 Gas Pipe Connection (in) 5/8 Shipping Weight (lb) 83.8 Net Weight (lb) 68.35





Air Outlet
Air-Return Opening
Drain Pipe


NOTES:

*Cooling and Heating Capacity data is rated at the following conditions: Cooling: 80 °F DB / 67 °F WB Indoor, 95 °F DB Outdoor Heating: 70 °F DB Indoor, 47 °F DB



SUBMITTAL DATA - INDOOR UNIT VELD021N4U VRF LOW STATIC FAN COIL EVAPORATOR

DIMENSIONAL DRAWINGS



	mm	in
Α	1142	44.96
В	491	19.33
С	1100	43.31
D	615	24.21
E	200	7.87
F	121	4.76
G	928	36.54
Н	161	6.34
I	980	38.58



SUBMITTAL DATA - INDOOR UNIT VELD024N4U VRF LOW STATIC FAN COIL EVAPORATOR

• Washable Filter

Water Overflow Protection

Anti-Freezing Protection

Job Name:	Engineer:	
Location:	Architect:	
Schedule No.:	Date:	
System Designation:	For: Reference Approval Review Construction	

FEATURES

Auto Restart

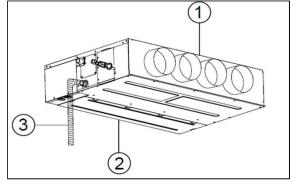
- Auto Addressing installation
- Integrated Condensate Pump
- Built-in Electronic Expansion Valve
- Detachable Blower Motor
 - Blower Motor LED Display


PRODUCT WARRANTY

All covered components - one year limited warranty

SPECIFICATIONS

PERFORMANCE 24.225 Cooling Capacity* (Btu/h) Heating Capacity* (Btu/h) 27,296 Airflow (CFM) High 590 Medium 471 355 Low **External Static Pressure** Ра 0 - 50 in. WC 0 - 0.2 Sound Pressure Level (dBA) H/M/L 35/33/30 **ELECTRICAL DATA** Power Supply (V / Hz / Ph) 220-240/50/1 - 208-230/60/1 MOP (A) 6 Rated Current (A) Cooling 0.5 Heating 0.5 DIMENSIONS 10 1/4 Unit Dimensions (in) Height Width 47 1/4 Depth 25 3/4 Liquid Pipe Connection (in) 3/8 Gas Pipe Connection (in) 5/8 Shipping Weight (lb) 103.6 Net Weight (lb) 88.2





Air Outlet
Air-Return Opening
Drain Pipe


NOTES:

*Cooling and Heating Capacity data is rated at the following conditions: Cooling: 80 °F DB / 67 °F WB Indoor, 95 °F DB Outdoor Heating: 70 °F DB Indoor, 47 °F DB



SUBMITTAL DATA - INDOOR UNIT VELD024N4U VRF LOW STATIC FAN COIL EVAPORATOR

DIMENSIONAL DRAWINGS



1236	10.00
	48.66
565	22.24
1200	47.24
655	25.79
260	10.24
222	8.74
1016	40.00
220	8.66
1050	41.34
695	27.36
	1200 655 260 222 1016 220 1050



SUBMITTAL DATA - INDOOR UNIT VELD027N4U VRF LOW STATIC FAN COIL EVAPORATOR

• Washable Filter

Water Overflow Protection

Anti-Freezing Protection

Job Name:	Engineer:	
Location:	Architect:	
Schedule No.:	Date:	
System Designation:	For: Reference Approval Review Construction	

FEATURES

Auto Restart

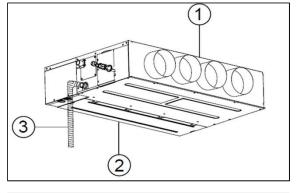
- Auto Addressing installation
- Integrated Condensate Pump
- Built-in Electronic Expansion Valve
- Detachable Blower Motor
 - Blower Motor LED Display


PRODUCT WARRANTY

All covered components - one year limited warranty

SPECIFICATIONS

PERFORMANCE 27.296 Cooling Capacity* (Btu/h) Heating Capacity* (Btu/h) 30,708 Airflow (CFM) High 650 Medium 590 471 Low **External Static Pressure** Ра 0 - 50 in. WC 0 - 0.2 Sound Pressure Level (dBA) H/M/L 36/34/31 **ELECTRICAL DATA** Power Supply (V / Hz / Ph) 220-240/50/1 - 208-230/60/1 MOP (A) 6 Rated Current (A) Cooling 0.7 Heating 0.7 DIMENSIONS 10 1/4 Unit Dimensions (in) Height Width 47 1/4 Depth 25 3/4 Liquid Pipe Connection (in) 3/8 Gas Pipe Connection (in) 5/8 Shipping Weight (lb) 103.6 Net Weight (lb) 88.2





Air Outlet
Air-Return Opening
Drain Pipe

NOTES:

*Cooling and Heating Capacity data is rated at the following conditions: Cooling: 80 °F DB / 67 °F WB Indoor, 95 °F DB Outdoor Heating: 70 °F DB Indoor, 47 °F DB


NOTE – Due to Lennox' ongoing commitment to quality, Specifications, Ratings and Dimensions subject to change without notice and without incurring liability. Improper installation, adjustment, alteration, service or maintenance can cause property damage or personal injury. Installation and service must be performed by a qualified installer and servicing agency. ©2014 Lennox Industries Inc.

Submittal Rev-A 032715



SUBMITTAL DATA - INDOOR UNIT VELD027N4U VRF LOW STATIC FAN COIL EVAPORATOR

DIMENSIONAL DRAWINGS



1236	10.00
	48.66
565	22.24
1200	47.24
655	25.79
260	10.24
222	8.74
1016	40.00
220	8.66
1050	41.34
695	27.36
	1200 655 260 222 1016 220 1050



SUBMITTAL DATA - INDOOR UNIT VELD031N4U VRF LOW STATIC FAN COIL EVAPORATOR

• Washable Filter

Water Overflow Protection

Anti-Freezing Protection

Job Name:	Engineer:
Location:	Architect:
Schedule No.:	Date:
System Designation:	For: Reference Approval Review Construction

FEATURES

Auto Restart

- Auto Addressing installation
- Integrated Condensate Pump

· LED Display

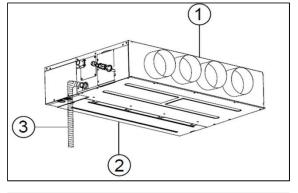
- Built-in Electronic Expansion Valve
- Detachable Blower Motor

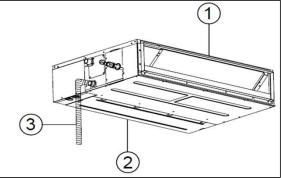
PRODUCT WARRANTY

All covered components - one year limited warranty

SPECIFICATIONS

PERFORMANCE 30.708 Cooling Capacity* (Btu/h) Heating Capacity* (Btu/h) 34,120 Airflow (CFM) High 885 Medium 736 600 Low **External Static Pressure** Ра 0 - 50 in. WC 0 - 0.2 Sound Pressure Level (dBA) H/M/L 40/36/32 **ELECTRICAL DATA** Power Supply (V / Hz / Ph) 220-240/50/1 - 208-230/60/1 MOP (A) 6 Rated Current (A) Cooling 1.0 Heating 1.0 DIMENSIONS 10 1/4 Unit Dimensions (in) Height Width 52 3/4 Depth 25 3/4 Liquid Pipe Connection (in) 3/8 Gas Pipe Connection (in) 5/8 Shipping Weight (lb) 121.28 Net Weight (lb) 101.43





Air Outlet
Air-Return Opening
Drain Pipe


NOTES:

*Cooling and Heating Capacity data is rated at the following conditions: Cooling: 80 °F DB / 67 °F WB Indoor, 95 °F DB Outdoor Heating: 70 °F DB Indoor, 47 °F DB



SUBMITTAL DATA - INDOOR UNIT VELD031N4U VRF LOW STATIC FAN COIL EVAPORATOR

DIMENSIONAL DRAWINGS



A 1379 54.29 B 565 22.24 C 1340 52.76 D 655 25.79 E 260 10.24 F 207 8.15 O 44.52 45.26		mm	in
C 1340 52.76 D 655 25.79 E 260 10.24 F 207 8.15	Α	1379	54.29
D 655 25.79 E 260 10.24 F 207 8.15	В	565	22.24
E 260 10.24 F 207 8.15	С	1340	52.76
F 207 8.15	D	655	25.79
	E	260	10.24
0 4450 4500	F	207	8.15
G 1153 45.39	G	1153	45.39
H 220 8.66	Н	220	8.66
l 1188 46.77	I	1188	46.77
J 716 28.19	J	716	28.19



SUBMITTAL DATA - INDOOR UNIT VELD034N4U VRF LOW STATIC FAN COIL EVAPORATOR

• Washable Filter

Water Overflow Protection

Anti-Freezing Protection

Job Name:	Engineer:
Location:	Architect:
Schedule No.:	Date:
System Designation:	For: Reference Approval Review Construction

FEATURES

- Auto Addressing installation
- Integrated Condensate Pump

· LED Display


- Built-in Electronic Expansion Valve
- Auto RestartDetachable Blower Motor

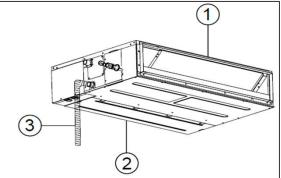
PRODUCT WARRANTY

All covered components - one year limited warranty

SPECIFICATIONS

PERFORMANCE 34.120 Cooling Capacity* (Btu/h) 38,214 Heating Capacity* (Btu/h) Airflow (CFM) High 885 Medium 736 599 Low **External Static Pressure** Ра 0 - 50 in. WC 0 - 0.2 Sound Pressure Level (dBA) H/M/L 40/36/32 **ELECTRICAL DATA** Power Supply (V / Hz / Ph) 220-240/50/1 - 208-230/60/1 MOP (A) 6 Rated Current (A) Cooling 1 Heating 1 DIMENSIONS 10 1/4 Unit Dimensions (in) Height Width 52 3/4 Depth 25 3/4 Liquid Pipe Connection (in) 3/8 Gas Pipe Connection (in) 5/8 Shipping Weight (lb) 121.3 Net Weight (lb) 101.4





Air Outlet
Air-Return Opening
Drain Pipe


NOTES:

*Cooling and Heating Capacity data is rated at the following conditions: Cooling: 80 °F DB / 67 °F WB Indoor, 95 °F DB Outdoor Heating: 70 °F DB Indoor, 47 °F DB



SUBMITTAL DATA - INDOOR UNIT VELD034N4U VRF LOW STATIC FAN COIL EVAPORATOR

DIMENSIONAL DRAWINGS



	mm	in
Α	1379	54.29
В	565	22.24
С	1340	52.76
D	655	25.79
E	260	10.24
F	207	8.15
G	1153	45.39
Н	220	8.66
I	1188	46.77
J	716	28.19



SUBMITTAL DATA - INDOOR UNIT VELD038N4U VRF LOW STATIC FAN COIL EVAPORATOR

• Washable Filter

Water Overflow Protection

Anti-Freezing Protection

Job Name:	Engineer:
Location:	Architect:
Schedule No.:	Date:
System Designation:	For: Reference Approval Review Construction

FEATURES

Auto Restart

- Auto Addressing installation
- Integrated Condensate Pump

· LED Display


- Built-in Electronic Expansion Valve
- Detachable Blower Motor


PRODUCT WARRANTY

All covered components - one year limited warranty

SPECIFICATIONS

PERFORMANCE 38.214 Cooling Capacity* (Btu/h) 42,650 Heating Capacity* (Btu/h) Airflow (CFM) High 1000 Medium 885 650 Low **External Static Pressure** Ра 0 - 50 in. WC 0 - 0.2 Sound Pressure Level (dBA) H/M/L 40/36/32 **ELECTRICAL DATA** Power Supply (V / Hz / Ph) 220-240/50/1 - 208-230/60/1 MOP (A) 6 Rated Current (A) Cooling 1 Heating 1 DIMENSIONS 10 1/4 Unit Dimensions (in) Height Width 52 3/4 Depth 25 3/4 Liquid Pipe Connection (in) 3/8 Gas Pipe Connection (in) 5/8 Shipping Weight (lb) 121.3 Net Weight (lb) 101.4





Air Outlet
Air-Return Opening
Drain Pipe


NOTES:

*Cooling and Heating Capacity data is rated at the following conditions: Cooling: 80 °F DB / 67 °F WB Indoor, 95 °F DB Outdoor Heating: 70 °F DB Indoor, 47 °F DB



SUBMITTAL DATA - INDOOR UNIT VELD038N4U VRF LOW STATIC FAN COIL EVAPORATOR

DIMENSIONAL DRAWINGS



A 1379 54.29 B 565 22.24 C 1340 52.76 D 655 25.79 E 260 10.24 F 207 8.15 O 44.52 45.26		mm	in
C 1340 52.76 D 655 25.79 E 260 10.24 F 207 8.15	Α	1379	54.29
D 655 25.79 E 260 10.24 F 207 8.15	В	565	22.24
E 260 10.24 F 207 8.15	С	1340	52.76
F 207 8.15	D	655	25.79
	E	260	10.24
0 4450 4500	F	207	8.15
G 1153 45.39	G	1153	45.39
H 220 8.66	Н	220	8.66
l 1188 46.77	I	1188	46.77
J 716 28.19	J	716	28.19



SUBMITTAL DATA - INDOOR UNIT VELD042N4U VRF LOW STATIC FAN COIL EVAPORATOR

• Washable Filter

Water Overflow Protection

Anti-Freezing Protection

Job Name:	Engineer:
Location:	Architect:
Schedule No.:	Date:
System Designation:	For: Reference Approval Review Construction

FEATURES

Auto Restart

- Auto Addressing installation
- Integrated Condensate Pump

· LED Display

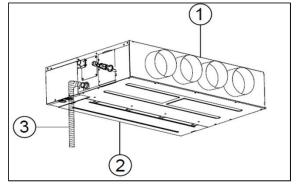
- Built-in Electronic Expansion Valve
- Detachable Blower Motor


PRODUCT WARRANTY

All covered components - one year limited warranty

SPECIFICATIONS

PERFORMANCE 42.650 Cooling Capacity* (Btu/h) Heating Capacity* (Btu/h) 47,768 Airflow (CFM) High 1175 Medium 885 677 Low **External Static Pressure** Ра 0 - 50 in. WC 0 - 0.2 Sound Pressure Level (dBA) H/M/L 42/40/37 **ELECTRICAL DATA** Power Supply (V / Hz / Ph) 220-240/50/1 - 208-230/60/1 MOP (A) 6 Rated Current (A) Cooling 1.1 Heating 1.1 DIMENSIONS 10 1/4 Unit Dimensions (in) Height Width 52 3/4 Depth 25 3/4 Liquid Pipe Connection (in) 3/8 Gas Pipe Connection (in) 5/8 Shipping Weight (lb) 123.5 Net Weight (lb) 103.6





Air Outlet
Air-Return Opening
Drain Pipe


NOTES:

*Cooling and Heating Capacity data is rated at the following conditions: Cooling: 80 °F DB / 67 °F WB Indoor, 95 °F DB Outdoor Heating: 70 °F DB Indoor, 47 °F DB



SUBMITTAL DATA - INDOOR UNIT VELD042N4U VRF LOW STATIC FAN COIL EVAPORATOR

DIMENSIONAL DRAWINGS



	mm	in
Α	1379	54.29
В	565	22.24
С	1340	52.76
D	655	25.79
E	260	10.24
F	207	8.15
G	1153	45.39
Н	220	8.66
	1188	46.77
J	716	28.19



SUBMITTAL DATA - INDOOR UNIT VELD048N4U VRF LOW STATIC FAN COIL EVAPORATOR

• Washable Filter

Water Overflow Protection

Anti-Freezing Protection

Job Name:	Engineer:
Location:	Architect:
Schedule No.:	Date:
System Designation:	For: Reference Approval Review Construction

FEATURES

Auto Restart

- Auto Addressing installation
- Integrated Condensate Pump

· LED Display

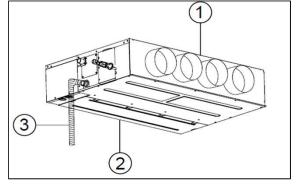
- Built-in Electronic Expansion Valve
- Detachable Blower Motor


PRODUCT WARRANTY

All covered components - one year limited warranty

SPECIFICATIONS

PERFORMANCE 47.768 Cooling Capacity* (Btu/h) Heating Capacity* (Btu/h) 54,592 Airflow (CFM) High 1175 Medium 885 677 Low **External Static Pressure** Ра 0 - 50 in. WC 0 - 0.2 Sound Pressure Level (dBA) H/M/L 42/40/37 **ELECTRICAL DATA** Power Supply (V / Hz / Ph) 220-240/50/1 - 208-230/60/1 MOP (A) 6 Rated Current (A) Cooling 1.1 Heating 1.1 DIMENSIONS 10 1/4 Unit Dimensions (in) Height Width 52 3/4 Depth 25 3/4 Liquid Pipe Connection (in) 3/8 Gas Pipe Connection (in) 5/8 Shipping Weight (lb) 123.5 Net Weight (lb) 103.6





Air Outlet
Air-Return Opening
Drain Pipe


NOTES:

*Cooling and Heating Capacity data is rated at the following conditions: Cooling: 80 °F DB / 67 °F WB Indoor, 95 °F DB Outdoor Heating: 70 °F DB Indoor, 47 °F DB



SUBMITTAL DATA - INDOOR UNIT VELD048N4U VRF LOW STATIC FAN COIL EVAPORATOR

DIMENSIONAL DRAWINGS



	mm	in
Α	1379	54.29
В	565	22.24
С	1340	52.76
D	655	25.79
E	260	10.24
F	207	8.15
G	1153	45.39
Н	220	8.66
	1188	46.77
J	716	28.19